

Disclaimer

This presentation has been produced by 8common Limited and may contain forward looking statements that are based on Management's current expectations, beliefs and assumptions and are subject to a number of risks and uncertainties. Forward looking statements contained in this presentation are not guarantees of future performance and involve risks and uncertainties that are difficult to predict, and are based upon assumptions as to future events that may not prove accurate. Therefore, the actual outcomes and results may differ from those described.

In any forward-looking statement in which 8common Limited expresses an expectation or belief such expectation or belief is expressed in good faith and believed to have a reasonable basis, but there can be no assurance that the statement or expectation or belief will result or be achieved or accomplished. We are not under any duty to update forward-looking statements unless required to by law.

This investor presentation is not an offer of securities, and does not form part of any prospectus that has or may be issued. 8common Limited and its directors, employees, associates, affiliates and agents, make no:

- a. Representations or warranties, expressed or implied, in relationship to this presentation or the accuracy, reliability or completeness of any information in it or the performance of 8common Limited; and
- b. Accept no responsibility for the accuracy or completeness of this presentation.

This presentation is intended to provide information only and does not constitute or form an offer of securities or a solicitation or invitation to buy or apply for securities, nor it or any part of it form the basis of, or be relied upon in any connection with any contracts or commitment whatsoever. The information in this presentation does not take into account the objectives, financial situation or particular needs of any person. Nothing in this presentation constitutes investment, legal, tax or other advice.

This presentation does not, nor does it purport to, contain all the information prospective investors in 8common Limited would desire or require in reaching an investment decision. To the maximum extent permitted by law, 8common Limited, their officers, directors, employees, associates, affiliates or agents, nor any other person accepts any liability for any loss, claim, damages, costs or expenses of any nature (whether foreseeable or not), including, without limitation, any liability arising from fault or negligence on the part of any of them or any other person, for any loss arising from the use of this presentation or its content or otherwise arising in connection with it or any errors or omissions in it.

The distribution of this presentation in jurisdictions outside of Australia may be restricted by law. This presentation has not been filed, lodged, registered or approved in any jurisdiction and recipients of this presentation should keep themselves informed of and comply with and observe all applicable legal and regulatory requirements. In Australia, this presentation is made only to sophisticated or professional investors under the Corporations Act, but will be released on the ASX.

8common

8common's technology solutions deliver enterprisegrade financial transaction processing for government entities and large enterprise businesses. Its flagship expense8 platform is a leading pureplay provider of end to end travel expense management software, card application and management.

The CardHero (Employee Payments and Funds Disbursement) and PayHero (Procurement Payments) initiatives deliver fintech solutions and revenue models targeting the same clients as Expense8.







Core Products



Leading cloud-based platform for employee

travel and expense management



Digital pre-paid expense/disbursement cards



Online payments and procurement payments

Core Customers













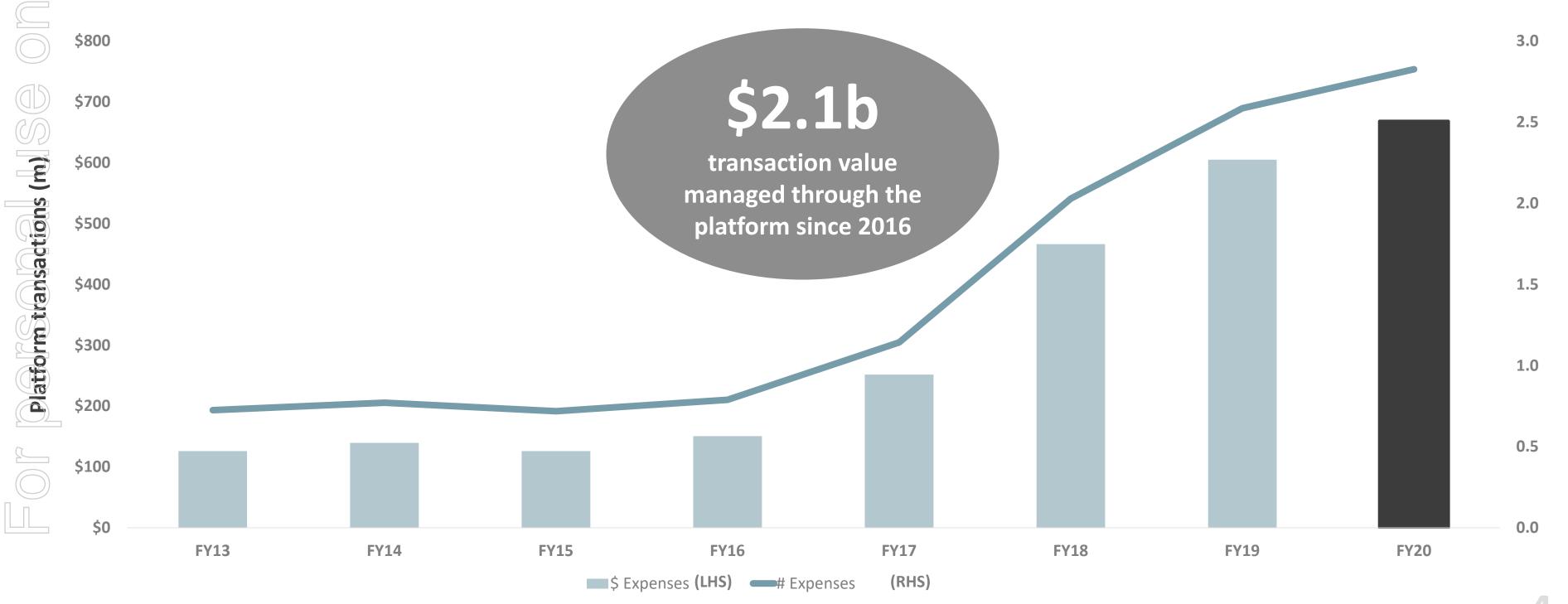




Proven Performance

4.5x growth between 2016 to 2020 in value of transaction managed

\$2.1 billion in transactions managed since 2016, \$616 million in the last 12 months






Record SaaS Revenue

8CO Investment Thesis

- Strong corporate footprint, leading position in
 Government with strong order book
- Compelling opportunities to leverage existing relationship to upsell products and lift ARPU
- Strong multi year revenue growth
- Revenue and cash receipt growth providing clear path towards EBITDA positive and profitability
- Named a Major Player in the 2019 IDC
 MarketScape: Worldwide SaaS and CloudEnabled Travel and Expense Management
 Applications 2019 Vendor Assessment
- New channel growth opportunities with CardHERO



FY20 SaaS recurring revenue



SaaS recurring revenue growth (FY20 vs FY19)



FY20 total cash receipts



FY20 operating cash outflow



FY20 adjusted net profit*.



Net Cash position at 30 June 2020

*Adjustments: \$388,000 deferred consideration write-off from Realtors8, \$293,273 depreciation & ammortisation, \$309,060 of share-based payments

Strong financial performance in FY20

- Total Revenue \$4.2 million up 13% vs FY19
- Total SaaS revenue \$2.5 million up 30%
- Cash receipts \$4.15 million up 3%
- EBITDA loss of \$0.43 million (FY19: \$0.66 million)
- Adjusted **profit of \$215k¹** (FY19 loss: \$398k)
 Adjustments: \$388,000 deferred consideration writeoff from Realtors8, \$293,273 depreciation &
 ammortisation, \$309,060 of share-based payments
- Net cash position of \$1.84 million
- Total contracts signed in FY20 delivered \$2.5
 million in contracted revenue

SUMMARY FINANCIAL RESULTS	30 June 2020	30 June 2019	CHAN	NGE
	\$	\$	\$	%
Revenue from subscription and transactions	2,490,484	1,922,418	568,065	30
Other revenue from continuing operations	1,268,847	1,551,757	(282,910)	(18)
Total revenue from continuing operations	3,759,331	3,474,175	285,156	8
R&D grant	344,936	225,438	119,498	53
Total Revenue	4,168,349	3,700,922	467,426	13
EBITDA	(426,745)	(661,615)	234,870	36
Adjusted Profit*	215,508	(397,986)	613,494	154
Loss for the period	(804,089)	(1,356,222)	552,133	41
Operating cashflow	(201,086)	(130,498)	(70,588)	(54)
Cash and cash equivalents at period end	1,842,493	1,033,000	809,493	78

^{*}Adjustments: \$388,000 deferred consideration write-off from Realtors8, \$293,273 depreciation & ammortisation, \$309,060 of share-based payments

Total revenue growth

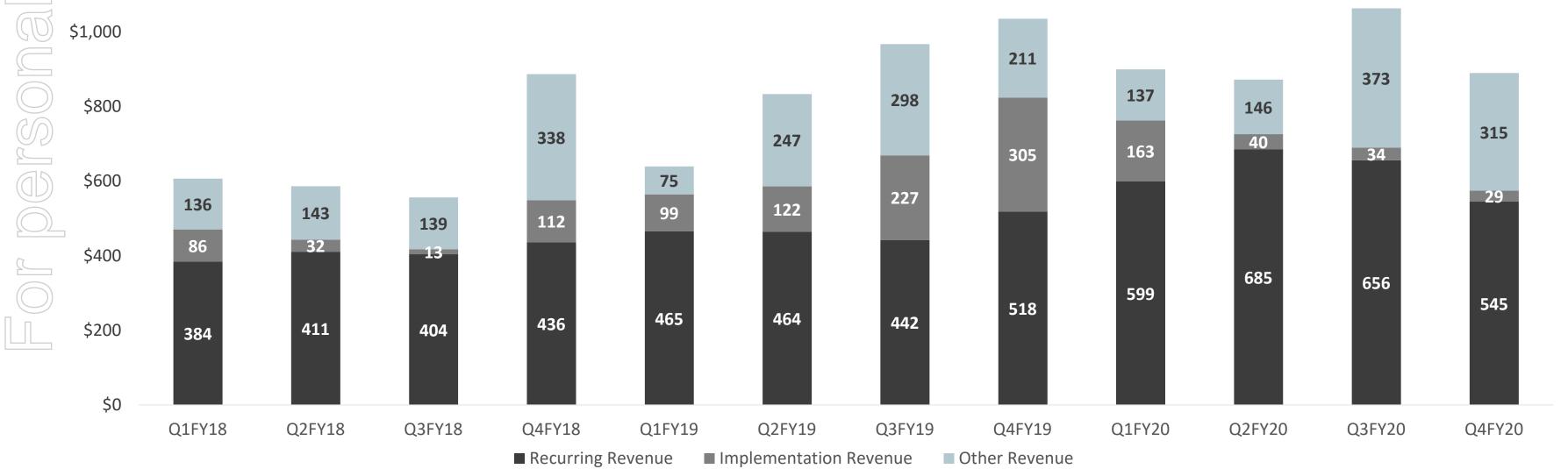
Total revenue growth of 13% vs FY19

Increased level of change request fees of \$890k vs \$315k in FY19 (183% increase YoY)

Implementation revenue remained in line with prior period. FY21 has begun strongly with 6 new Federal Government agencies signing up for Expense8

COVID-19 impacted Q4 FY20 with a drop in Recurring SaaS Revenue to \$545k (historically the strongest quarter)

Quarterly Total Revenue (\$000)

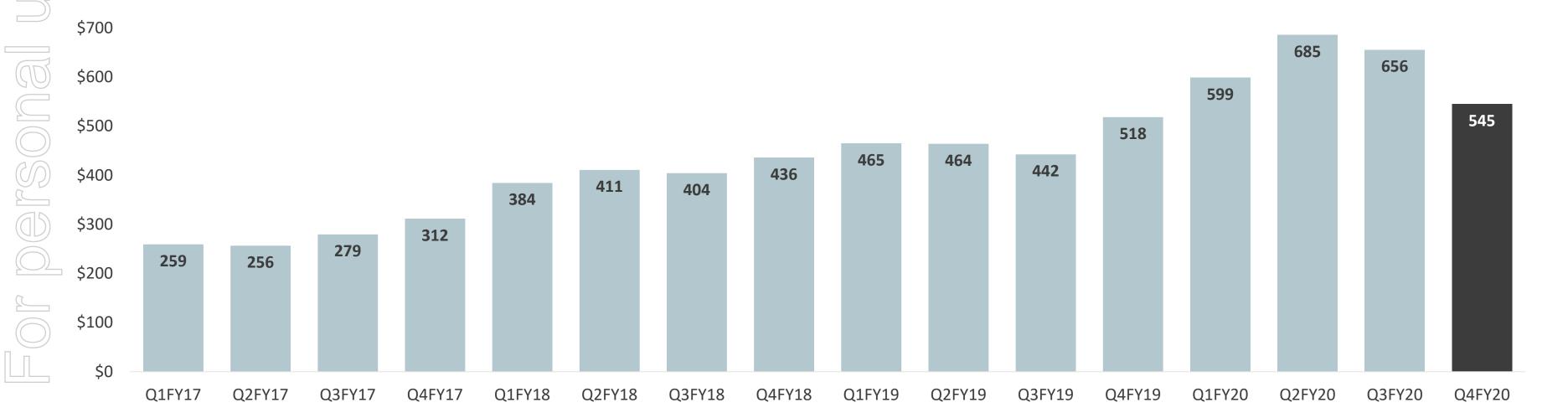


Recurring revenue

• FY20 recurring SaaS revenue of \$2.5m has grown 29.5% versus FY19

COVID-19 impacted Q4 FY20 with a drop in Recurring SaaS Revenue to \$545k (historically the strongest quarter) New clients and recovery of activity will drive SaaS Revenue growth in FY21

Quarterly Recurring SaaS Revenue (\$000)





Well positioned in a growing space

Globally recognised as Market Leader
by IDC in its 2019 MarketScape
Enterprise Travel & Expense
Management Report

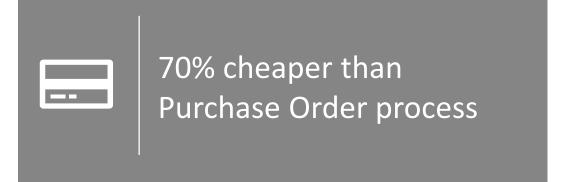
Federal Shared Services Mandates

Department of Industry, Innovation & Science



Department of Finance









Increased data security and monitoring



Real time audit and expense tracking



Significant investments in system upgrades towards best of breed providers

11

Fed Gov focus

- Highly valuable and sizeable revenue base
- Global peers who succeed in gov, succeedelsewhere

Why we win

- Accredited Government Supplier
- High performance and well integrated
- Data sovereignty + Australian based
 Support and Implementation
- Significant portion of team has Department of Defence baseline clearance
- Recent 5 agency win from the DoF (Service Delivery Office)

Federal Shared Services



Department of Industry, Innovation & Science



Department of Finance

+40

new Federal entities to onboard over next 2 years \$50,000

minimum implementation cost per entity

Access to more than

35,000

new employees

\$48

average revenue per user in Federal Government

+\$2m

implementation revenue potential pipeline

\$1.6m

potential pipeline of Annual Recurring Revenue

Growth targets



Universities



Schools



Corporate

12





CardHero & EML

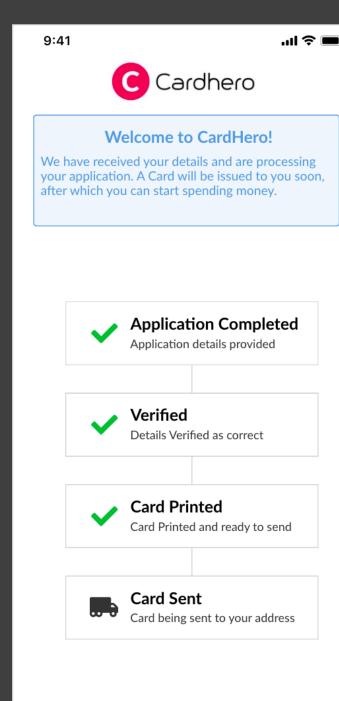


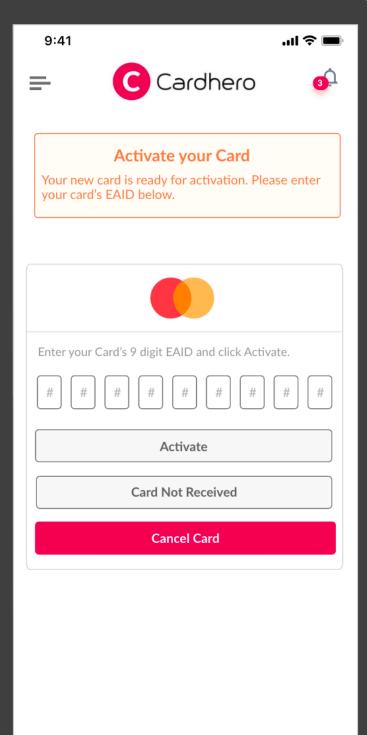




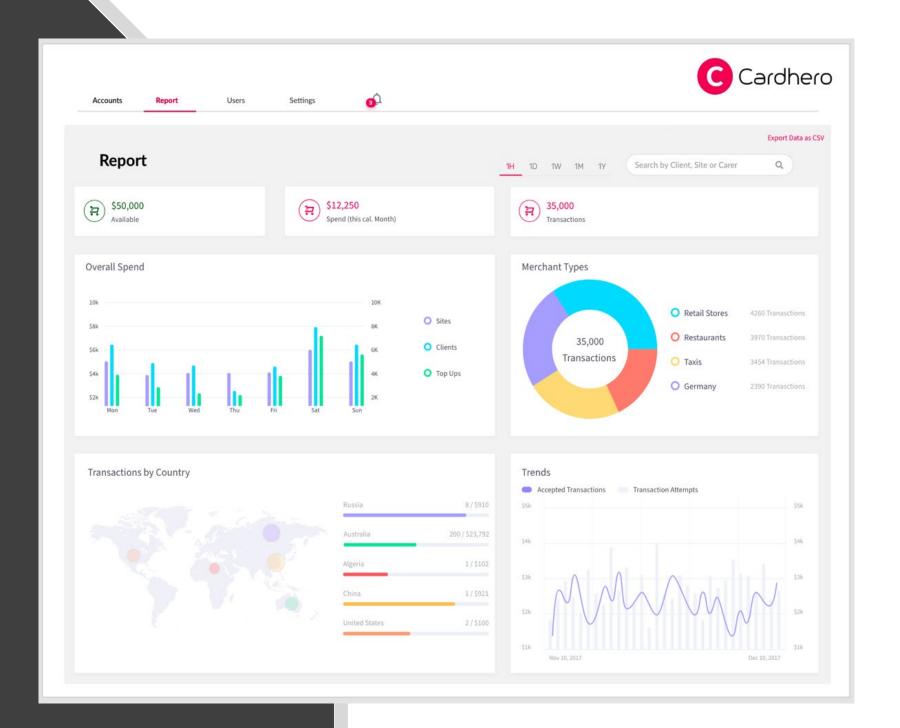
- 8common has signed a 3-year agreement with EML Payments Limited to issue prepaid Mastercard's through the company's CardHero platform
- The agreement with EML enables the launch of 8common's CardHero solution via two products: CardHero and CardHero+
- The core product CardHero, will be released as both a virtual and physical prepaid card combined with travel and expense management solutions. CardHero is targeted at government entities and large enterprise clients
- CardHero+ provides an additional fund disbursement platform which aims to support not for profit organisations and educational institutions

Simple Applications





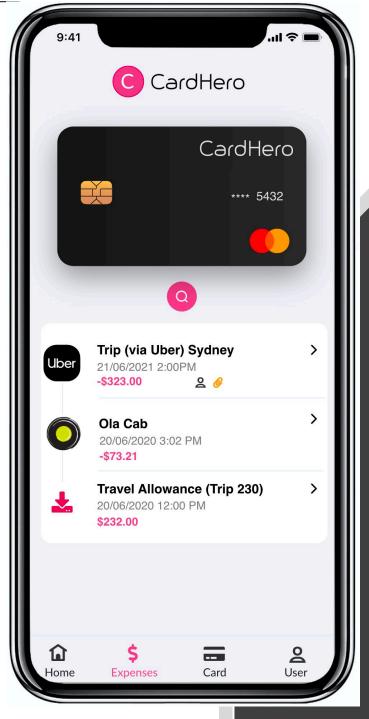
Effective Reporting



Employee Purchasing

Employees will be able to transact on their card with the CardHero smartphone application providing access to information such as available funds, past transactions and recent top-ups. Authorised decision makers/Client Administrators, though unable to transact, will be able to view this same information.

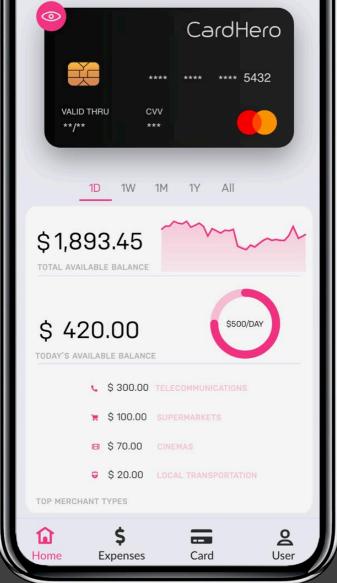
Employees will be able to transact on an unrestricted basis, though their transactions will be assessed by a 'fraud detection' process.



Fund Disbursement

Social service clients will be able to transact on their card with the CardHero smartphone application providing access to information such as available funds, past transactions and recent top-ups. Authorised decision makers/Client Administrators, though unable to transact, will be able to view this same information.

Clients will be able to transact on an unrestricted basis, though their transactions will be assessed by a 'fraud detection' process.



CardHero





The outlook

8CO will consolidate and secure its position in large enterprise financial transaction management

A clear focus on:

Grow organic revenue through new agency wins, uplift in users and increase of ARPU











Corporate Information

Capital Structure

Shares in Cloudaron Bhd

Bloomberg (CLOUD:MK)

Shareholdings

Share price (28-Aug-20)	A\$0.115	Directors
Shares on issue	182,917,118	Top 20
Market Capitalisation	A\$21.95m	
Cash (30-June-20)	A\$1.8m	

A\$1.3m

34.42%

67.35%

Precedent Competitor Transactions

Company	Revenue at Time of Acquisition (Estimated A\$m)	Reported Acquisition Amount (Reported A\$m)	Revenue multiple ⁺
SAP Concur	700	8,300	11.9x
Frædom®	32	262	8.2x
certify	7	100	14.8x
8common	3.7*	21.95#	5.9x

[†] multiples do not take into account net cash(debt) or surplus assets

^{*} FY20 operational revenue for 8CO

[#] Market Cap as at 28/08/20

Board & Management



Nic Lim

Founder & Executive Chairman

Founder, investor and Board member of various technology companies over the last 21 years.

Co-Founded Catcha.com in 1999. Since 2007, Catcha has since spun out various Public Listed companies including iProperty (ASX:IPP), iCarAsia (ASX:ICQ) and Rev Asia (BURSA:REV). Prior to founding 8common, Nic had a career in finance with UBS, Credit Suisse and Morgan Stanley



John Du Bois
Independent,
Non-Executive Director

Mr John Du Bois has had a very accomplished career. This includes 9 years at SAP culminating in the role of EVP and Managing Director South West Asia which was extended to Australia and New Zealand (Asia-Pacific and Japan) and more than 6 years at Senetas Limited (SEN:ASX) as Chairman and CEO, a leading Security Software company with a strong Federal Government client footprint



Adrian Bunter
Independent,
Non-Executive Director

Adrian is an executive director of
Venture Advisory, a specialist
telecommunications, media and
technology (TMT) financial advisory firm
operating out of Australia and Asia. He
has over 25 years' experience in
accounting, audit, and finance, as well as
a broad range of corporate advisory
roles ranging from debt/equity raisings,
mergers and acquisitions, divestments of
business and strategy development and
execution, including over 16 years with
PricewaterhouseCoopers



Larry Gan
Non-independent,
Non-Executive Director

Larry has built a reputation based on extraordinary work ethic, strategic thinking and visionary ability. During his 26 years with Accenture, he held many global leadership roles. Since 2013, Larry been the Group Chief Executive Officer and Managing Director of Formis Resources Berhad. He is a Fellow of Association of Certified Chartered Accountants and Certified Management Consultant.



Andrew Bond
Chief Executive Officer

Andrew joined 8common in August 2015 and is a highly regarded and well respected leader. Prior to 8common, Andrew has held several roles in Woolworths Limited, Satori Group and AMP Limited. Andrew brings over 10 years' experience in the technology sector leading sales and marketing and technology teams.



Investor Relations

Craig Sainsbury
e: craig.sainsbury@marketeye.com.au

Stephanie Ottens e: stephanie.ottens@marketeye.com.au Nic Lim
Executive Chairman
e: nic@8common.com